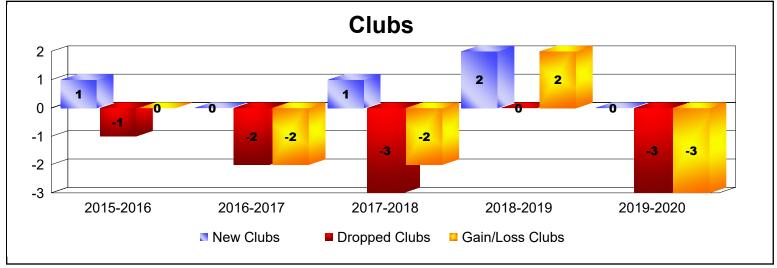
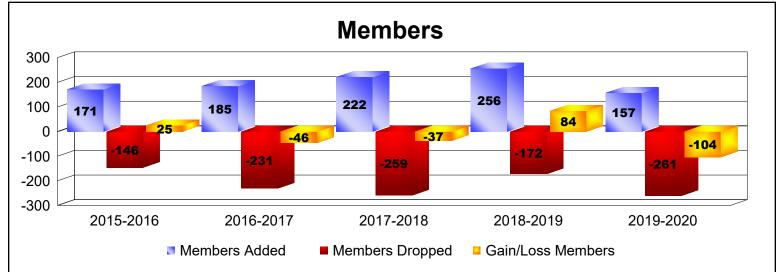
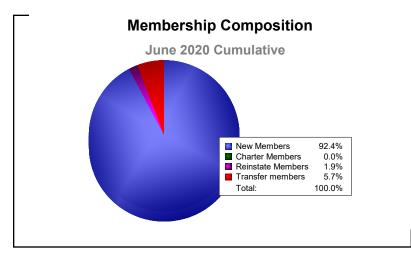
District LD 3

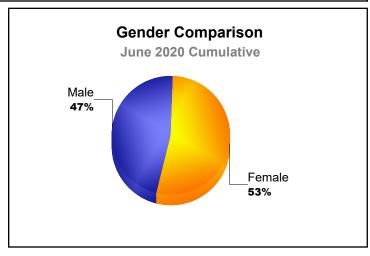
As of June 2020 Cumulative

Year	New Clubs	Dropped Clubs	Gain/ Loss Clubs	New Members	Charter Members	Reinstate Members	Transfer Members	Total Member Added	Total Members Dropped	Gain/ Loss Members
2015-2016	1	-1	0	145	21	3	2	171	-146	25
2016-2017	0	-2	-2	177	3	3	2	185	-231	-46
2017-2018	1	-3	-2	161	35	10	16	222	-259	-37
2018-2019	2	0	2	192	46	15	3	256	-172	84
2019-2020	0	-3	-3	145	0	3	9	157	-261	-104
Average	1	-2	-1	164	21	7	6	198	-214	-16









MBR0065 Page 1 of 1 7/7/2020 3:39:01AM